Economy

Loan and deposit growth accelerated in October 2021

In October 2021, the banking sector loan portfolio growth was 16.1% y/y (+1.1% m/m), excluding FX effect, after a 15.8% y/y growth in previous month. In unadjusted terms, loan portfolio was up 14.7% y/y (+1.7% m/m), amounting to GEL 41.7bn (US\$ 13.2bn). By sector, corporate loan growth slowed slightly to 16.5% y/y (exc. FX effect) in October, from a 16.9% y/y growth in previous month, while retail loan growth accelerated to 15.7% y/y from 14.8% y/y in previous month. In October 2021, loan dollarization came in at 51.3% (-4.37ppts y/y and -0.09ppts m/m) and NPLs stood at 2.1% (-0.21ppts y/y and -0.05ppts m/m).

Bank deposits growth accelerated to 14.2% y/y (+0.6% m/m, exc. FX effect) to GEL 36.4bn (US\$ 11.5bn) in October 2021, from 12.7% y/y in previous month. By currency, GEL deposits were up 17.0% y/y and FX deposits increased 12.4% y/y (exc. FX effect) in October. The deposit dollarization stood at 60.8% (-1.46ppts y/y and +0.05ppts m/m).

Key macro indicators

	2019	2020
Real GDP growth (% change)	5.0%	-6.8%
GDP per capita (ppp)	15,634	14,918
GDP per capita (US\$)	4,696	4,256
Population (mn)	3.7	3.7
Inflation (eop)	7.0%	2.4%
Gross reserves (US\$ bn)	3.5	3.9
CAD (% of GDP)	5.5%	12.4%
Fiscal deficit (% of GDP)	2.1%	9.3%
Total public debt (% of DP)	40.4%	60.0%
Fitch/S&P/Moody's*	BB	/BB/Ba2

Source: Official data, Rating agencies, Galt & Taggart

Bank loan growth (exc. FX effect)



^{*}Latest sovereign credit ratings



Money market

Ministry of Finance Benchmark Bonds:

5-year GEL 85.0mn (US\$ 27.3mn) Benchmark bonds were sold at the auction held at NBG on November 22, 2021. Total demand was c.2.0x higher and the weighted average yield was fixed at 9.154%, down by 0.057ppts from previous auction held in October, 2021.

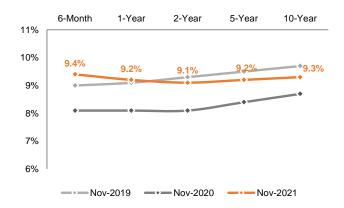
The nearest treasury security auction is scheduled for December 7, 2021, where GEL 20.0mn nominal value 6-month T-bills and GEL 50.0mn nominal value 2-year Benchmark bonds will be sold.

T-bills / T-notes in 2021

Maturity	YTD placements, GEL mn	Remaining placements, GEL mn	Outstanding amount, GEL mn*						
6-month	145	20	80						
1-year	165	30	235						
2-year	240	50	1,033						
5-year	514	85	2,533						
10-year	94	0	1,331						
Total	1,158	185	5,209						

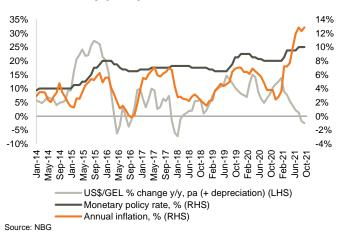
Source: MoF * As of 31 October 2021

T-bills / T-notes, yield curve

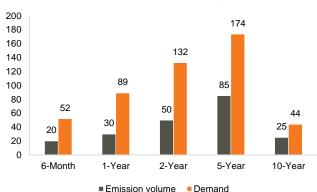


Monetary policy rate, inflation and FX rate

Source: NBG

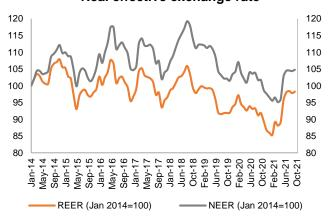


Emission volume vs. demand on latest T-bills / T-notes auctions, GEL mn



Source: NBG

Nominal effective exchange rate and Real effective exchange rate



Source: NBG

Note: Index growth/decline means appreciation/depreciation of exchange rate



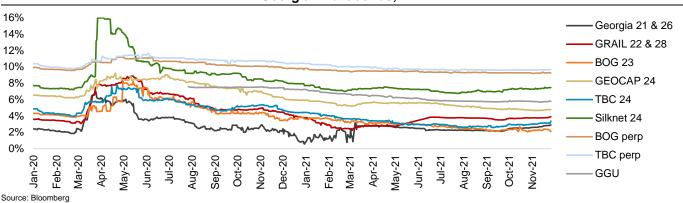
Fixed income

Corporate Eurobonds: Bank of Georgia Group Eurobonds (GEBGG) closed at 2.09% yield, trading at 106.32 (+0.36% w/w). Georgia Capital Eurobonds (GEOCAP) were trading at 102.87 (-0.09% w/w), yielding 4.77%.

Georgian Railway Eurobonds (GRAIL) traded at a premium at 100.52 (-0.72% w/w), yielding 3.91%.

Georgian Sovereign Eurobonds (GEORG) closed at 99.40 (-0.33% w/w) at 2.90% yield to maturity.





Georgian Eurobonds performance

Issuer	Currency	Amount, mn	Coupon	Maturity date	Ratings (Fitch/S&P/Moody/	Mid price	Mid yield, %	Z-spread, bps
					Scope)			
GEORG 04/26	USD	500	2.750%	Apr-26	BB/BB/Ba2	99.40	2.90	191.65
GRAIL 06/28	USD	500	4.000%	Jun-28	BB-/B+/-	100.52	3.91	278.63
GEBGG 07/23	USD	350	6.000%	Jul-23	BB-/-/Ba2	106.32	2.09	170.47
GEBGG 11 1/8 PERP	USD	100	11.125%	n/a	B-/-/-	110.82	9.24	584.50
GEOCAP 03/24	USD	300	6.125%	Mar-24	-/B/B2	102.87	4.77	419.02
SILKNET 04/24	USD	200	11.000%	Apr-24	B/-/B1	107.44	7.46	478.73
TBC 06/24	USD	300	5.750%	Jun-24	BB-/-/Ba2	105.74	3.38	272.31
TBC PERP	USD	125	10.775%	n/a	B-/-/-	109.82	9.67	618.62
GGU 07/25	USD	250	7.750%	Jul-25	B+/B/-	106.38	5.79	365.07
			Georgian	local bonds	performance			
KTW 12/22	USD	10	9.00%	Dec-22	-/-/-	n/a	n/a	n/a
GWP 12/21	GEL	30	12.50%	Dec-21	BB-/-/-	n/a	n/a	n/a
M2CA 12/21	USD	30	7.50%	Dec-21	-/-/-	100.00	7.50	n/a
M2RE 10/22	USD	35	7.50%	Oct-22	-/-/-	100.43	7.20	n/a
GLC 08/22	USD	10	7.50%	Aug-22	-/-/-	n/a	n/a	n/a
GLC 07/23	USD	12	5.75%	Jul-23	-/-/-	n/a	n/a	n/a
GLC 07/23	EUR	3	4.75%	Jul-23	-/-/-	n/a	n/a	n/a
SILKNET 04/24	GEL	34	12.50%	Apr-24	B+/-/B1/-	n/a	n/a	n/a
Geo. Beer Company	GEL	25	13.00%	Dec-23	-/-/-/BB-	n/a	n/a	n/a
Lisi Lake Development	USD	12	8.00%	Dec-21	-/-/-/B+	n/a	n/a	n/a
Tegeta 04/22	GEL	30	10.75%	Apr-22	-/-/-/BB-	n/a	n/a	n/a
EVEX 11/24	GEL	50	12.10%	Nov-24	-/-/-/BB	n/a	n/a	n/a



Equities

Bank of Georgia Group (BGEO LN)



Bank of Georgia Group (BGEO LN) shares closed at GBP 15.52/share (-6.73% w/w and +0.13% m/m). More than 149k shares traded in the range of GBP 15.52 - 16.92/share. Average daily traded volume was 24k in the last 4 weeks. The volume of BGEO shares traded was at 0.30% of its capitalization.

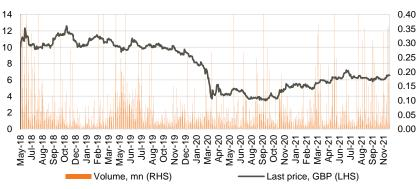
Source: Bloomberg

TBC Bank Group (TBCG LN)



TBC Bank Group (TBCG LN) closed the week at GBP 15.50/share (-2.27% w/w and -1.90% m/m). More than 188k shares changed hands in the range of GBP 15.48 - 16.00/share. Average daily traded volume was 42k in the last 4 weeks. The volume of TBCG shares traded was at 0.34% of its capitalization.

Georgia Capital (CGEO LN)



Georgia Capital (CGEO LN) shares closed at GBP 6.56/share (+1.71% w/w and +8.25% m/m). More than 612k shares traded in the range of GBP 6.48 - 6.60/share. Average daily traded volume was 100k in the last 4 weeks. The volume of CGEO shares traded was at 1.29% of its capitalization.

Source: Bloomberg



Equities, continued

Eastern European banks

								P/E		P/B	
	Ticker	Currency	Share price	Mcap, mn	6M chg	y/y chg	YTD chg	2020F	2021F	2020F	2021F
Bank of Georgia	BGEO	GBP	15.52	763	21.6%	29.3%	27.2%	4.48x	4.84x	1.03x	0.95x
TBC	TBC	GBP	15.50	855	41.7%	24.2%	24.0%	4.86x	4.92x	0.98x	0.87x
Halyk Bank	HSBK	US\$	16.06	86,645	-3.3%	17.4%	10.6%	5.38x	5.28x	1.12x	1.01x
Sberbank	SBER	USD	15.50	4,555	2.8%	33.0%	33.0%	4.47x	4.27x	1.12x	1.02x
VTB Bank	VTBR	US\$	1.20	7,776	-7.7%	25.4%	25.7%	2.38x	2.42x	0.37x	0.34x
Akbank	AKBNK	TRY	6.61	34,372	26.4%	2.5%	-4.6%	3.62x	2.93x	0.47x	0.42x
Garanti	GARAN	TRY	11.44	48,048	40.7%	22.5%	10.3%	3.86x	3.30x	0.64x	0.55x
Isbank	ISCTR	TRY	6.70	30,150	29.8%	-1.5%	-4.3%	3.09x	2.43x	0.39x	0.35x
PKO	PKO	PLN	41.90	52,375	10.0%	49.4%	45.9%	11.06x	9.94x	1.22x	1.13x
PEKAO	PEO	PLN	112.40	29,502	23.5%	88.2%	84.0%	14.13x	11.20x	1.14x	1.07x
Millennium	MIL	PLN	7.65	9,280	65.1%	166.4%	133.9%	10.70x	11.36x	1.20x	1.14x
Mbank	MBK	PLN	493.60	20,913	69.0%	197.0%	175.4%	21.87x	14.72x	1.26x	1.18x
BRD	BRD	RON	17.56	12,238	10.7%	33.6%	18.2%	10.97x	10.34x	1.31x	1.28x
Banca Transilvania	TLV	RON	2.47	15,589	-1.4%	25.2%	20.8%	8.71x	8.52x	1.49x	1.38x
OTP	OTPD	USD	22.00	12,320	-1.8%	-3.5%	-3.5%	8.32x	7.49x	0.68x	0.59x
Komercni	KOMB	CZK	852.50	162,017	10.1%	47.5%	29.8%	13.37x	12.21x	1.31x	1.33x
Mean								8.20x	7.26x	0.98x	0.91x
Median								6.85x	6.38x	1.12x	1.02x

Source: Bloomberg, S&P Capital IQ

Investment management companies

								P/E		P/B	
	Ticker	Currency	Share price	Mcap, mn	6M chg	y/y chg	YTD chg	2020F	2021F	2020F	2021F
Georgia Capital	CGEO	GBP	6.56	312	7.0%	33.6%	21.5%	na	na	na	na
Tinc Comm	TINC	EUR	13.50	491	9.4%	3.8%	4.2%	na	na	na	na
Sabanci Holding	SAHOL	TRY	13.00	26,525	53.5%	26.8%	13.4%	4.36x	3.62x	0.55x	0.48x
Deutsche Beteiligungs	DBAN	EUR	37.80	711	9.9%	19.9%	21.3%	3.86x	10.16x	1.01x	0.96x
Eurazeo	RF	EUR	72.95	5,779	1.8%	39.9%	31.4%	8.53x	10.81x	0.95x	0.86x
Carlyle Group	CG	USD	54.30	19,247	25.9%	88.7%	72.7%	12.91x	13.02x	4.95x	4.19x
Mean								7.42x	9.40x	1.87x	1.62x
Median								6.45x	10.49x	0.98x	0.91x

Source: Bloomberg, S&P Capital IQ



Disclaimer

This document is the property of and has been prepared by JSC Galt & Taggart ("Galt & Taggart"), a member of Bank of Georgia group PLC ('Group") solely for informational purposes and independently of the respective companies mentioned herein. This document does not constitute or form part of, and should not be construed as, an offer or solicitation or invitation of an offer to buy, sell or subscribe for any securities or assets and nothing contained herein shall form the basis of any contract or commitment whatsoever or shall be considered as a recommendation to take any such actions.

Galt & Taggart is authorized to perform professional activities on the Georgian market. The distribution of this document in certain jurisdictions may be restricted by law. Persons into whose possession this document comes are required by Galt & Taggart to inform themselves about and to observe any and all restrictions applicable to them. This document is not directed to, or intended for distribution, directly or indirectly, to, or use by, any person or entity that is a citizen or resident located in any locality, state, country or other jurisdiction where such distribution, publication, availability or use would be contrary to law or regulation or which would require any registration or licensing within such jurisdiction.

Investments (or any short-term transactions) in emerging markets involve significant risk and volatility and may not be suitable for everyone. The recipients of this document must make their own investment decisions as they believe appropriate based on their specific objectives and financial situation. When doing so, such recipients should be sure to make their own assessment of the risks inherent in emerging market investments, including potential political and economic instability, other political risks including without limitation changes to laws and tariffs, and nationalization of assets, and currency exchange risk.

No representation, warranty or undertaking, express or implied, is or will be made by Galt & Taggart or any other member of the Group or their respective directors, employees, affiliates, advisers or agents or any other person as to, and no reliance should be placed on, the fairness, accuracy, completeness or correctness of this document and the information contained herein (and whether any information has been omitted from this document) and no reliance should be placed on it. This document should not be considered as a complete description of the markets, industries and/or companies referred to herein. Nothing contained in this document is, is to be construed as, or shall be relied on as legal, investment, business or tax advice, whether relating to the past or the future, by Galt & Taggart any other member of the Group or any of their respective directors, employees, affiliates, advisers or agents in any respect. Recipients are required to make their own independent investigation and appraisal of the matters discussed herein. Any investment decision should be made at the investor's sole discretion. To the extent permitted by law, Galt & Taggart, any other member of the Group and their respective directors, employees, affiliates, advisers and agents disclaim all liability whatsoever (in negligence or otherwise) for any loss or damages however arising, directly or indirectly, from any use of this document or its contents or otherwise arising in connection with this document, or for any act, or failure to act, by any party, on the basis of this document.

The information in this document is subject to verification, completion and change without notice and Galt & Taggart is not under any obligation to update or keep current the information contained herein. The delivery of this document shall not, under any circumstances, create any implication that there has been no change in the information since the date hereof or the date upon which this document has been most recently updated, or that the information contained in this document is correct as at any time subsequent to the date on which it is supplied or, if different, the date indicated in the document containing the same. No representation or warranty, expressed or implied, is made by Galt & Taggart or any other member of the Group, or any of their respective directors, employees, affiliates, advisers or agents with respect to the accuracy or completeness of such information.

The information provided and opinions expressed in this document are based on the information available as of the issue date and are solely those of Galt & Taggart as part of its internal research coverage. Opinions, forecasts and estimates contained herein are based on information obtained from third party sources believed to be reliable and in good faith, and may change without notice. Third party publications, studies and surveys generally state that the data contained therein have been obtained from sources believed to be reliable, but that there is no guarantee of the accuracy or completeness of such data. Accordingly, undue reliance should not be placed on any such data contained in this document. Neither Galt & Taggart, any other member of the Group, nor their respective directors, employees, affiliates, advisors or agents make any representation or warranty, express or implied, of this document's usefulness in predicting the future performance, or in estimating the current or future value, of any security or asset.

Galt & Taggart does, and seeks to do, and any other member of the Group may or seek to do business with companies covered in its research. As a result, investors should be aware of a potential conflict of interest that may affect the objectivity of the information contained in this document.

Unauthorized copying, distribution, publication or retransmission of all or any part of this document by any medium or in any form for any purpose is strictly prohibited.

The recipients of this document are responsible for protecting against viruses and other destructive items. Receipt of the electronic transmission is at risk of the recipient and it is his/her responsibility to take precautions to ensure that it is free from viruses and other items of a destructive nature.

Galt & Taggart

Address: 3 A. Pushkini Street, Tbilisi 0105, Georgia

Tel: + (995) 32 2401 111 **Email:** research@gt.ge